Merseyside Community Risk Management Plan 2024-27 consultation

Tuesday, June 18, 2024

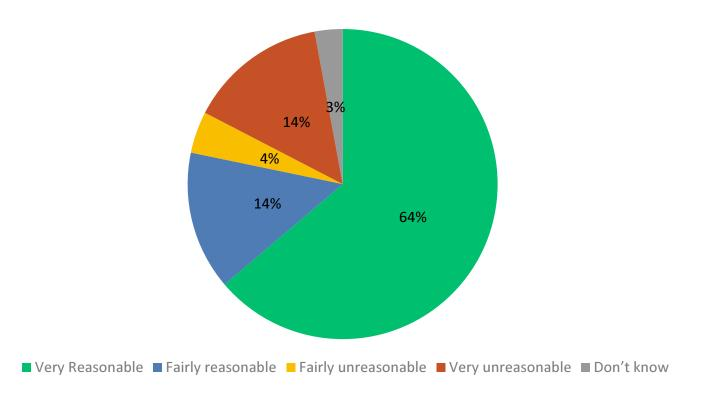
69

Total Responses

Date Created: Wednesday, January 31, 2024

Complete Responses: 69

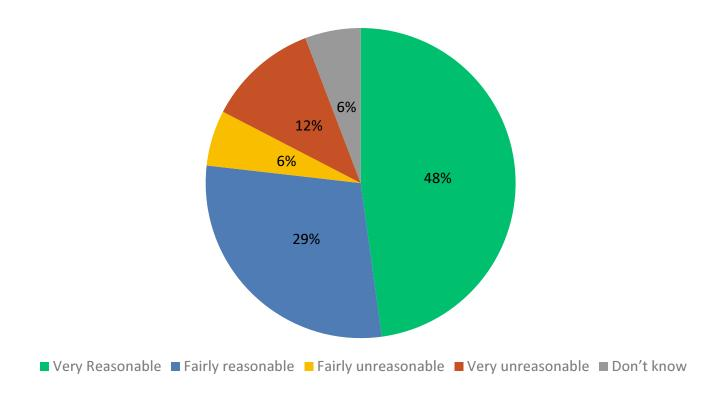
Q1: MFRS has considered the risk, demand and vulnerability in Merseyside and the resources we have available to us and we are proposing actions that will Increase Resources and Improve Response (proposals 1 to 5). How reasonable do you think our Increasing Resources and Improving Response proposals are?



Q1: MFRS has considered the risk, demand and vulnerability in Merseyside and the resources we have available to us and we are proposing actions that will Increase Resources and Improve Response (proposals 1 to 5). How reasonable do you think our Increasing Resources and Improving Response proposals are?

ANSWER CHOICES	RESPONSES	
Very Reasonable	63.77%	44
Fairly reasonable	14.49%	10
Fairly unreasonable	4.35%	3
Very unreasonable	14.49%	10
Don't know	2.90%	2
TOTAL		69

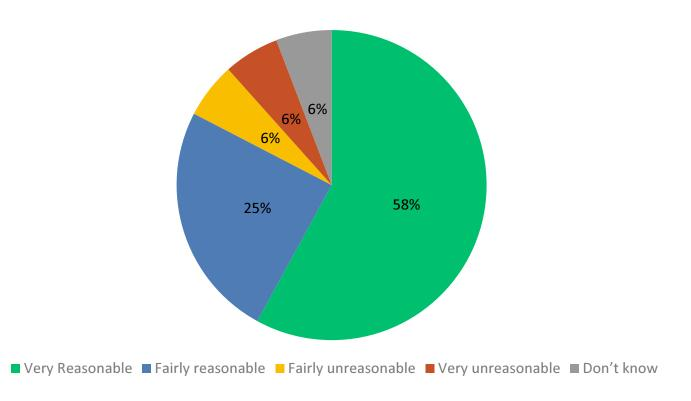
Q2: MFRS has considered the risk, demand and vulnerability in Merseyside and the resources we have available to us and we are proposing actions that will help us to Work Smarter (proposals 6 to 8). How reasonable do you think our Working Smarter proposals are?



Q2: MFRS has considered the risk, demand and vulnerability in Merseyside and the resources we have available to us and we are proposing actions that will help us to Work Smarter (proposals 6 to 8). How reasonable do you think our Working Smarter proposals are?

ANSWER CHOICES	RESPONSES	
Very Reasonable	47.83%	33
Fairly reasonable	28.99%	20
Fairly unreasonable	5.80%	4
Very unreasonable	11.59%	8
Don't know	5.80%	4
TOTAL		69

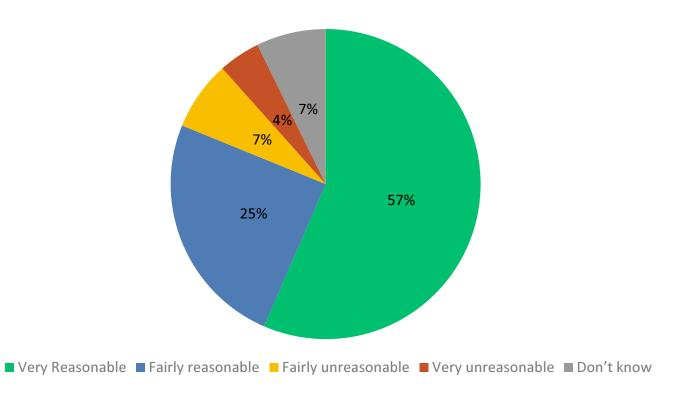
Q3: MFRS has considered the risk, demand and vulnerability in Merseyside and the resources we have available to us and we are proposing actions that will help us to Add Value in Merseyside (proposals 9 to 12). How reasonable do you think our Adding Value in Merseyside proposals are?



Q3: MFRS has considered the risk, demand and vulnerability in Merseyside and the resources we have available to us and we are proposing actions that will help us to Add Value in Merseyside (proposals 9 to 12). How reasonable do you think our Adding Value in Merseyside proposals are?

ANSWER CHOICES	RESPONSES	
Very Reasonable	57.97%	40
Fairly reasonable	24.64%	17
Fairly unreasonable	5.80%	4
Very unreasonable	5.80%	4
Don't know	5.80%	4
TOTAL		69

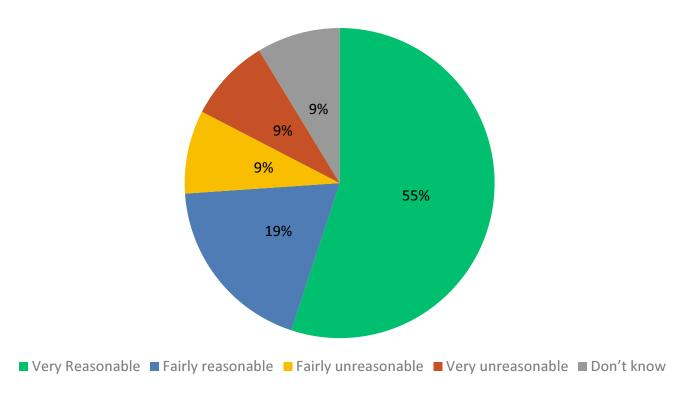
Q4: MFRS has considered the risk, demand and vulnerability in Merseyside and the resources we have available to us and we are proposing actions that will help us to have a wider positive impact (proposals 13 to 15). How reasonable do you think our Wider Picture proposals are?



Q4: MFRS has considered the risk, demand and vulnerability in Merseyside and the resources we have available to us and we are proposing actions that will help us to have a wider positive impact (proposals 13 to 15). How reasonable do you think our Wider Picture proposals are?

ANSWER CHOICES	RESPONSES	
Very Reasonable	56.52%	39
Fairly reasonable	24.64%	17
Fairly unreasonable	7.25%	5
Very unreasonable	4.35%	3
Don't know	7.25%	5
TOTAL		69

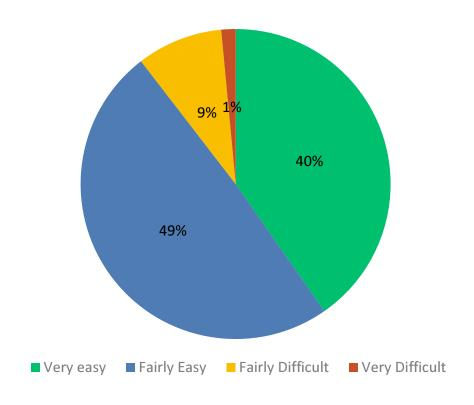
Q5: Considering the risks, demand and vulnerability in the area and the financial position of Merseyside Fire and Rescue Authority, how reasonable do you think our Equality, Diversity and Inclusion objectives are?



Q5: Considering the risks, demand and vulnerability in the area and the financial position of Merseyside Fire and Rescue Authority, how reasonable do you think our Equality, Diversity and Inclusion objectives are?

ANSWER CHOICES	RESPONSES	
Very Reasonable	55.07%	38
Fairly reasonable	18.84%	13
Fairly unreasonable	8.70%	6
Very unreasonable	8.70%	6
Don't know	8.70%	6
TOTAL		69

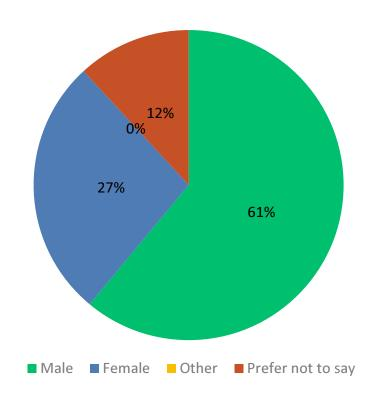
Q7: How easy was it to read and understand the Draft CRMP and our proposals?



Q7: How easy was it to read and understand the Draft CRMP and our proposals?

ANSWER CHOICES	RESPONSES	
Very easy	40.30%	27
Fairly Easy	49.25%	33
Fairly Difficult	8.96%	6
Very Difficult	1.49%	1
TOTAL		67

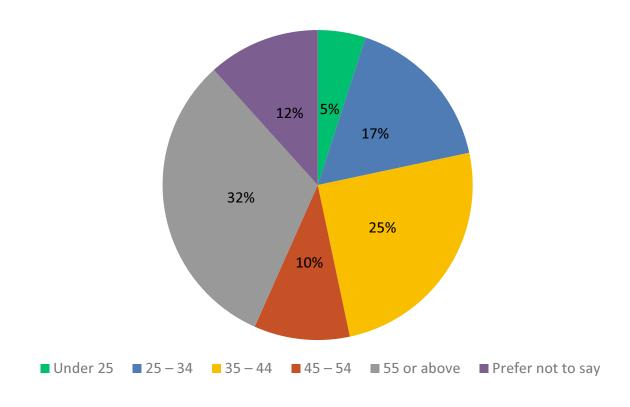
Q9: Gender:



Q9: Gender:

ANSWER CHOICES	RESPONSES	
Male	61.02%	36
Female	27.12%	16
Other	0%	0
Prefer not to say	11.86%	7
TOTAL		59

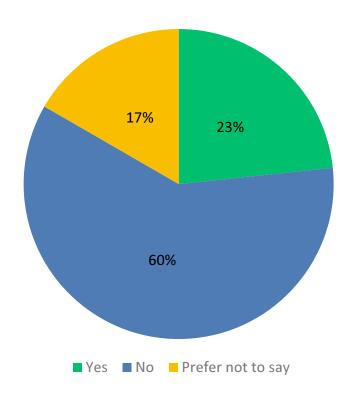
Q10: Which age group do you belong to?



Q10: Which age group do you belong to?

ANSWER CHOICES	RESPONSES	
Under 25	5.00%	3
25 – 34	16.67%	10
35 – 44	25.00%	15
45 – 54	10.0%	6
55 or above	31.67%	19
Prefer not to say	11.67%	7
TOTAL		60

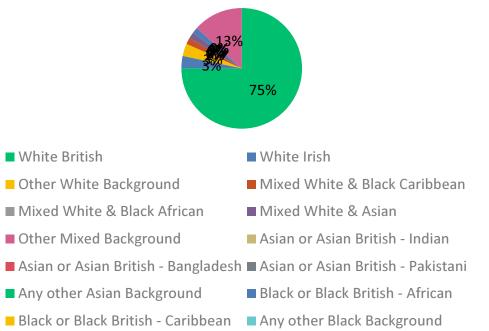
Q11: Do you consider yourself to have a disability?(Under the Equality Act 2010 a person is considered to have a disability if he/she has a physical or mental impairment or illness such as HIV, cancer, diabetes, heart condition etc. which has a sustained and long term adverse effect on his/her ability to carry out normal day to day activities).



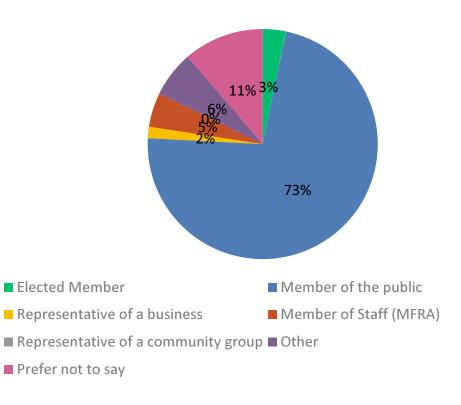
Q11: Do you consider yourself to have a disability?(Under the Equality Act 2010 a person is considered to have a disability if he/she has a physical or mental impairment or illness such as HIV, cancer, diabetes, heart condition etc. which has a sustained and long term adverse effect on his/her ability to carry out normal day to day activities).

ANSWER CHOICES	RESPONSES	
Yes	23.33%	14
No	60.0%	36
Prefer not to say	16.67%	10
TOTAL		60

Q12: Ethnicity:



Q13: Status:



Q13: Status:

ANSWER CHOICES	RESPONSES	
Elected Member	3.23%	2
Member of the public	72.58%	45
Representative of a business	1.61%	1
Member of Staff (MFRA)	4.84%	3
Representative of a community group	0%	0
Other	6.45%	4
Prefer not to say	11.29%	7
TOTAL		62